


Unfortunately, copying these pages is prohibited.

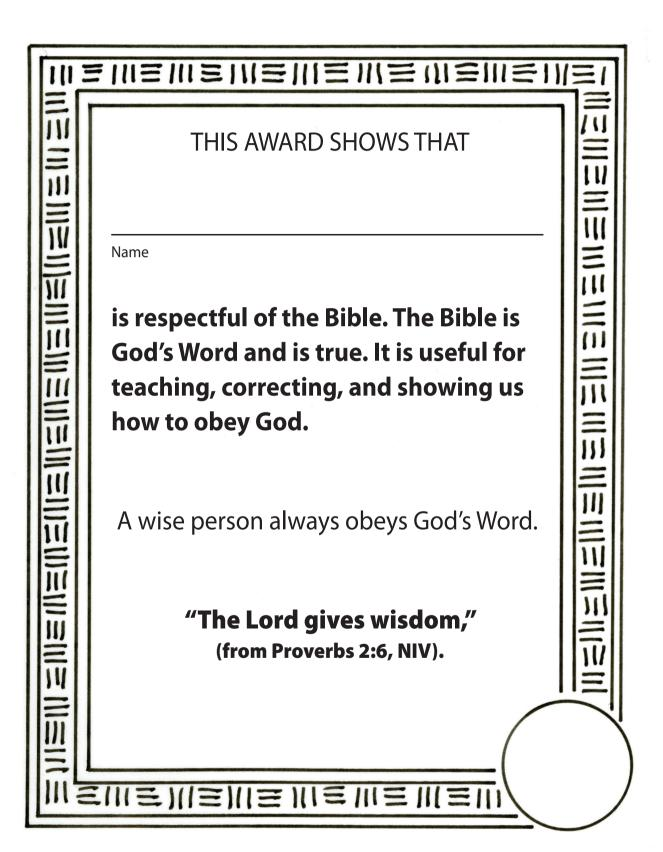



Lesson 1:

Make a doorknob hanger. Students may color the activity page. Fold on the dotted line and glue the page shut. Cut out the hole along the heavy lines. Hang the card on a doorknob or cupboard handle to remind students of God's awesome strength.

Enrichment suggestion:

Glitter may be added to the card.





Lesson 2:

Make an award to hang up at home. The students may glue the award onto a sheet of colored construction paper. Cut out the "gold" sticker from the back cover and glue it onto the award.

Talk with the children about how important God's Word is and how we should treat it.

Enrichment suggestion:

The children may decorate the award with stickers or glitter. Talk about showing respect for the Word of God. In some churches, the congregation stands when the Bible is read. That is one way to show respect.